

Non-Return Valves T50 Series

In Line Push-In Non-Return Valves 4, 6, 8, 10, 12mm ØD Metric tube $\frac{5}{32}$, $\frac{1}{4}$, $\frac{5}{16}$, $\frac{3}{8}$, $\frac{1}{2}$ Inch tube

- Allow free flow in one direction only
- Simple reliable design
- Low weight
- Low cracking pressure
- High operating pressure

Technical Data

Medium:

Compressed air, filtered, lubricated and non-lubricated, vacuum

Operation

Non-Return Valve

Operating Pressure:

-0.9 to 16 bar

(Dependent upon operating specification of tubing)

Operating Temperature:

-20°C* to +80°C

* Consult our Technical Service for use below +2°C

Mounting:

Line mounted, push-in connection

Port Size:

OD Me	tric tube	OD In	OD Inch tube				
4mm	T50P0004	5/32"	T50Y0002				
6mm	T50P0006	1/4"	T50Y0004				
8mm	T50P0008	5/16"	T50Y0005				
10mm	T50P0010	3/8"	T50Y0006				
12mm	T50P0012	1/2"	T50Y0007				

Materials

Anodized aluminium body, nickel plated brass collet, aluminium valve and insert, stainless steel spring, nitrile rubber seals

Tubing Types

Nylon 11 or 12. Polyurethane, and other plasticated or unplasticated tubing which conforms to the tolerances specified in BS 5409, part 1, 1976, light and normal duty, DIN 73378, DIN 74234, NFE 49-100.



Ordering Information

To order, quote appropriate product number from the tables on the following pages. e.g. T50P0010 for Metric tube 10mm ØD

Alternative Models

M,C/520 range of heavy duty brass non-return valves.

See page 5.10.001.01



General Information

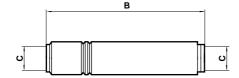
Model		Tube Size		Flow Factor	Cracking	Weight	Spares Kit
Metric	Inch	Metric	Inch	Cv*/C**	pressure bar	(gs)	
T50P0004	T50Y0002	4	5/32	0.09/0.38	0,03	10	Not Available
T50P0006	T50Y0004	6	1/4	0.38/1.57	0,03	16	Not Available
T50P0008	T50Y0005	8	⁵ /16	0.78/3.2	0,03	22	Not Available
T50P0010	T50Y0006	10	3/8	1.103/4.5	0,03	48	Not Available
T50P0012	T50Y0007	12	1/2	1.64/6.7	0,03	64	Not Available

^{*}CV measured in US gall/min

Non-return Valve

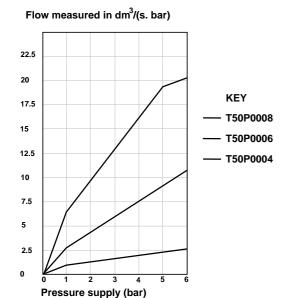
Model T50P or T50Y

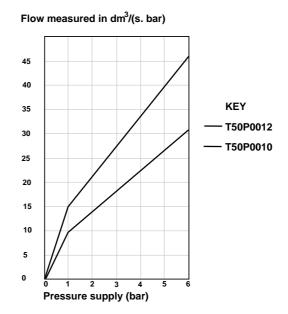




Model	T50P0004	T50Y0002	T50P0006	T50Y0004	T50P0008	T50Y0005	T50P0010	T50Y0006	T50P0012	T50Y0007
Α	11,0	11,0	13,0	13,0	15,0	16,0	20,0	20,0	22,0	22,0
В	49,0	49,0	55,7	55,7	60,9	60,9	77,4	77,4	88,4	88,4
С	4,0	5/32	6,0	1/4	8,0	⁵ /16	10,0	3/8	12,0	1/2

Flow versus Pressure supply





Tests conducted at standard reference conditions (ISO6538)

Warning

These products are intended for use in industrial compressed air systems only. Do not use these products where *pressures* and *temperatures* can exceed those listed under '**Technical Data**'.

Before using these products with fluids other than those specified, for non-industrial applications, life-support systems, or other applications not

within published specifications, consult Norgren.

Through misuse, age, or malfunction, components used in fluid power systems can fail in various modes. The system designer is warned to

consider the failure modes of all component parts used in fluid power systems and to provide adequate safeguards to prevent personal injury or damage to equipment in the event of such failure.

System designers must provide a warning to end users in the system instructional manual if protection against a failure mode cannot be adequately provided.

System designers and end users are cautioned to review specific warnings found in instruction sheets packed and shipped with these products where applicable.

^{**}C measured in dm³/(s.bar)